





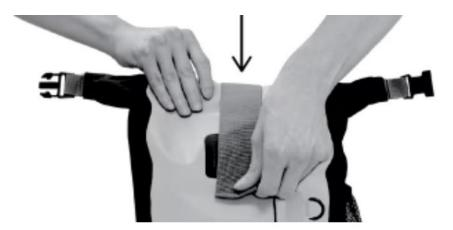
How to Use your Overboard 30 Litre Classic Backpack



Roll down neck tightly 3 times towards the front of backpack



Bring ends together and buckle to securely fasten creating a waterproof seal



Bring the top strap towards the front of the backpack and attach to the Velcro panel for a quick seal. This creates an IP65 foul weather and spray proof seal.

SurvivalSuppliesAustralia.com.au Information from Over-board.com.au /collections/waterproof-backpacks/products/classic-waterproofbackpack-30-litres-1 is correct as at 26 Feb 2024 and may be subject to change without further notice.

Features of your Overboard 30 Litre Classic Backpack



- 1. Top waterproof fold seal system (IP66)
- 2. HF welded seams
- 3. Extra tough PVC sides and base
- 4. Tough 600D PVC tarpaulin
- 5. Light reflective strip
- 6. Large pocket mesh
- 7. Multiple D-rings
- 8. Ergonomic and breathable back panel
- 9. Padded straps with air-flow design
- 10. Reflective shoulder strap patch x 2
- 11. Adjustable backpack and sternum straps